


## Issue a replacement for a lost card

Elawyer System





## 1 Contents

2	Service access	3
3	Issue a replacement for a lost card:	4

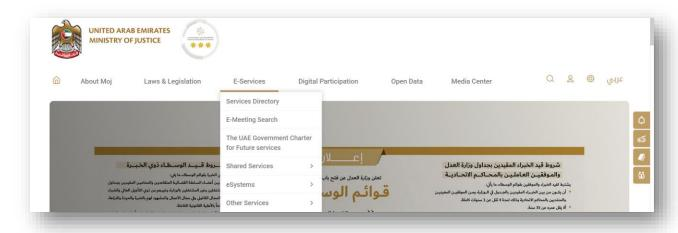


## 2 Service access

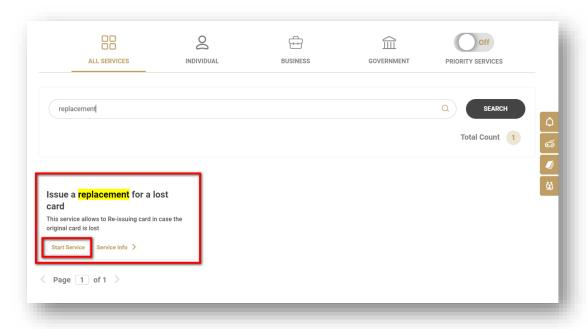
First, you should go to ministry of Justice with site through the following link:

https://www.moj.gov.ae/en/home.aspx

We choose e-services, then services directory, then search for the service.

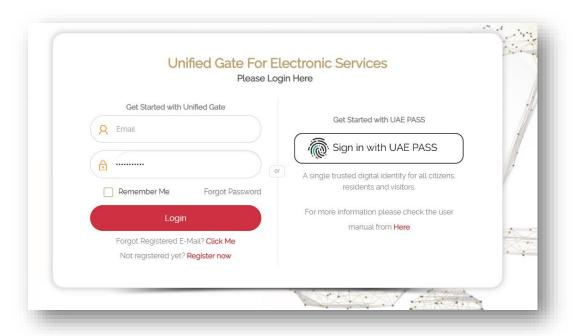


To apply for the service, click on start service, also, you can click on service info.



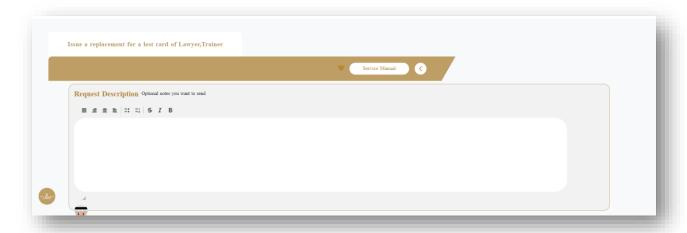
Then you will be directed to the Unfied gate to login. You can enter your email and password in the unified gate or you can login by UAE PASS.





## 3 Issue a replacement for a lost card:

First, add your notes, and it is optional field.



Then upload the required documents and accept terms and conditions.

Then click on submit.





After submitting your application, it will be moved to office approval stage, then the final approval.

After the approval, you can print the new card.